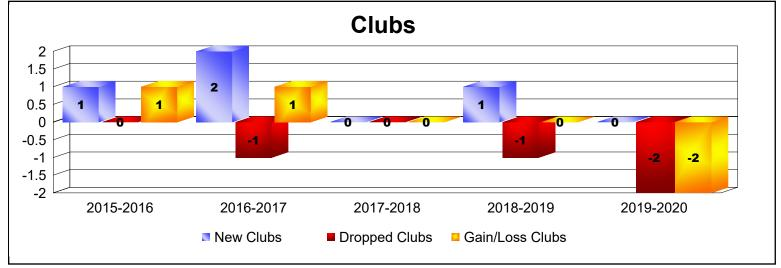
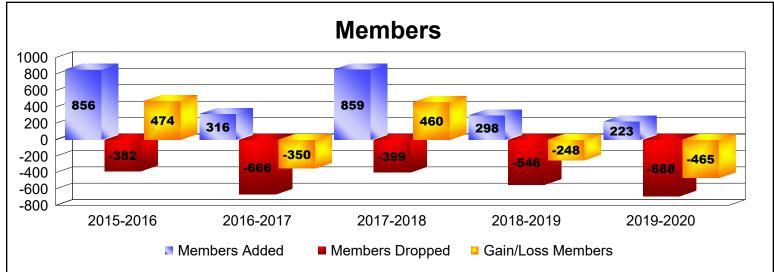
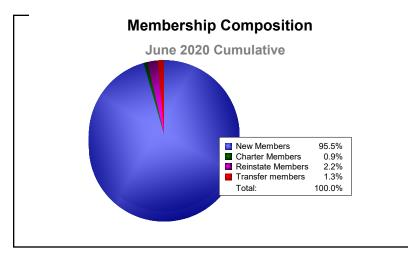
District 333 E

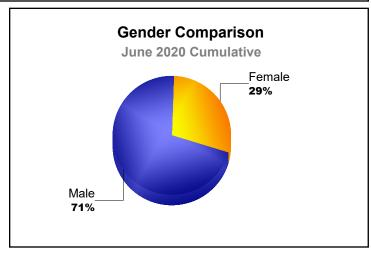
As of June 2020 Cumulative

Year	New Clubs	Dropped Clubs	Gain/ Loss Clubs	New Members	Charter Members	Reinstate Members	Transfer Members	Total Member Added	Total Members Dropped	Gain/ Loss Members
2015-2016	1	0	1	817	34	4	1	856	-382	474
2016-2017	2	-1	1	249	59	7	1	316	-666	-350
2017-2018	0	0	0	816	0	42	1	859	-399	460
2018-2019	1	-1	0	268	25	4	1	298	-546	-248
2019-2020	0	-2	-2	213	2	5	3	223	-688	-465
Average	1	-1	0	473	24	12	1	510	-536	-26









MBR0065 Page 1 of 1 7/7/2020 3:45:26AM